

ATTRACTIVE, DURABLE WALL, DOOR, AND FLOORING OPTIONS

Green Mark LEED/BREEAM LEED/BREEAM and Green Mark

* Anti-stain, anti-fingerprint coating: This specialized coating helps keep colored stainless steel elevator materials looking as good as

new by preventing staining and making fingerprints less visible.

WALL MATERIALS

BRUSHED STAINLESS STEEL



ST4 Silver brushed Silver long stainless steel hairline ST4AFP with anti-fingerprint

PAINTED STEEL

PP10FT

painted steel



























ST2











Copper brushed Bronze brushed Carbon black stainless steel stainless steel brushed



Champagne Carbon black Gold brushed short brushed stainless steel hairline ST2AFP with ST5AFP with Stainless steel stainless steel stainless steel with Anti-fingerprint









MIRROR-POLISHED STAINLESS STEEL



etched stainless etched stainless



ETCHED STAINLESS STEEL TEXTURED STAINLESS STEEL



Silver Chain, Silver Polygon, Flemish linen Scottish Quad

METALLIC PAINTED STEEL



PP18FT Pure White Linen Brown fine textured




PP20FT Wool Grav. fine textured painted steel painted steel

METP1FT Champagne, fine textured



MS1 Metallic Black, Metallic fine textured Champagne metallic painted metallic painted Printed Steel





Gold brushed

PP18FT

fine textured

MS3 - Metallic

coating



polished



polished

stainless steel stainless steel stainless steel











WS3 Copper mirror Carbon black Light wooden Warm wooden Dark wooden

mirror polished printed steel printed steel printed steel

DOOR MATERIALS

BRUSHED STAINLESS STEEL



Silver brushed Silver long stainless steel hairline ST4AFP with anti-fingerprint coating



ETCHED STAINLESS STEEL













coating

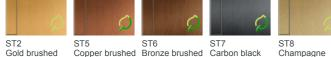
ST40S

Silver Graphics, Silver Chain, Silver Polygon, Silver Polygon, Silver Circle,



ST41S

etched stainless etched stainless etched stainless etched stainless etched stainless fine textured









stainless steel stainless steel brushed

coating

ST42S





ST5AFP with ST6AFP with stainless steel stainless steel stainless

PP10FT

Pure White.

painted steel



PAINTED STEEL



steel with

Anti-fingerprint




































Wool Gray, fine textured fine textured painted steel painted steel metallic painted metallic painted





steel



MARBLE TILES







FLOOR MATERIALS





Elegant Black Frosty Gray White Marble

PVC FLOOR MATERIALS

SINGLE-COLOR PVC








Rocky Gray

D33 Sandstone



Laurent Black

PATTERNED PVC

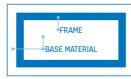


DG07





PVC FLOOR CUSTOMIZATION



USER-FRIENDLY SIGNALIZATION

KDS 220 - CAREFULLY CRAFTED RELIABILITY

The KDS 220 signalization family provides excellent usability and reliability in a timeless design. Bright contrast LED or LCD displays and black and white operating buttons provide clear guidance for passengers inside the elevator car and on landings, while the sleek steel and tempered glass materials are stylish and durable.

CAR OPERATING PANEL (COP)

...

000

Partial



Duplex LCI

FINISHES


LANDING DEVICES













Horizontal COP

(KDS floor button)

Buttons Round surface mounted, Braille as an option. Square surface mounted with braille for EN81-70-2018, Relief marking round surface button for EN81-70 2021 A1

Full height COP

⊚ ⊛

KSS 280 - MODERN DURABILITY

The KSS 280 signalization family is designed to provide simple, reliable guidance in low and medium-rise residential buildings.

Green Mark

) LEED/BREEAM

LEED/BREEAM and Green Mark

Available with a partial or full-height COP, it features a sleek, hardwearing stainless steel faceplate and clear segmented LCD displays for the COP and landing devices.



LANDING

LCS without

indicator







KSL

KSL

286

Simplex

KSL




ACCESSORIES

CEILINGS







Finishing: ST4, ST43, PP10FT, MP1




















HANDRAILS







Silver, gold, copper, bronze, champagne gold, or carbon black brushed stainless steel



Brushed stainless steel, silver, gold, copper, bronze, champagne gold, carbon black or P70 anti-bacteria



ST7



ST8





ST6

P70 Anti-bacteria

BUILD SMARTER

Our next-generation planning tools help you save time, make the right decisions first time, and plan your elevator down to the very last detail.



KONE CAR DESIGNER

Check out our themed design directions or create your own unique car interior by combining materials, lighting, and accessories, then bring your vision to life with 3D modeling.

CHECK OUT OUR PLANNING TOOLS

www.kone.com



SKIRTING















ST7





ST5

Green Mark LEED/BREEAM LEED/BREEAM and Green Mark